Danny Straessle Public Information Officer ARKANSAS DEPARTMENT OF TRANSPORTATION

Joint Community Real Estate Council

Thursday, April 12, 2018



New Name – New Identity











1929
Arkansas
Highway and
Department of
Lands

1977
Arkansas State
Highway and
Transportation
Department

2017
Arkansas
Department of
Transportation

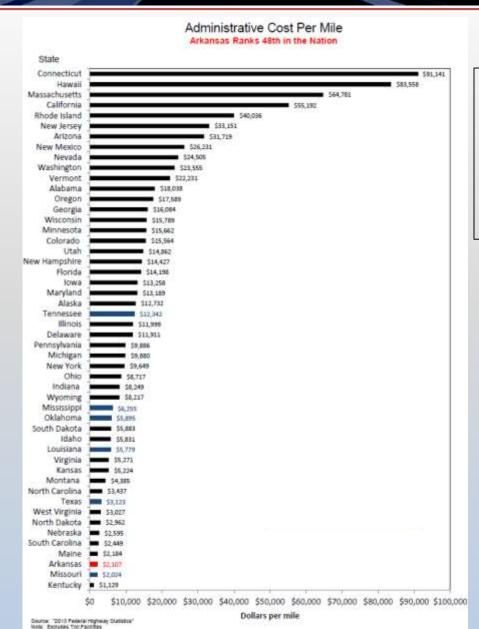


Provide safe and efficient transportation solutions to support Arkansas' economy and enhance the quality of life for generations to come.

Adopted June 7, 2017



Efficiency



Arkansas = \$2,107

Surrounding States Average = \$4,334

National Average = \$9,224

Arkansas has the

3rd Lowest

Administrative Cost Per

Mile

in the Nation



Employment Levels Efficiency
















Promises Made ARCIA ARCANSAS DEPARTMENT OF TRANSPORTATION







Promises Kept



Promises











1999 Interstate Rehabilitation Program



50 Projects
356 Miles
\$973 Million

Prior to Program
63% Poor or
Mediocre

After Program 72% Good



ARDUI Interstate Rehabilitation Program

Completed

38 Projects 226 Miles \$790 Million

Under Construction

10 Projects 77 Miles \$402 Million

Scheduled

32 Projects 191 Miles \$295 Million





Connecting Arkansas Program

Completed

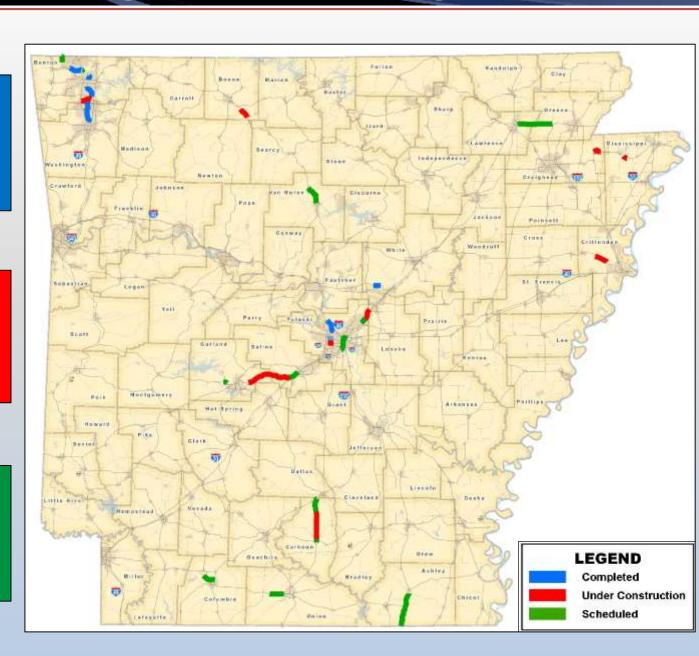
7 Projects 30 Miles \$215 Million

Under Construction

10 Projects 55 Miles \$492 Million

Scheduled

19 Projects 99 Miles \$1.25 Billion



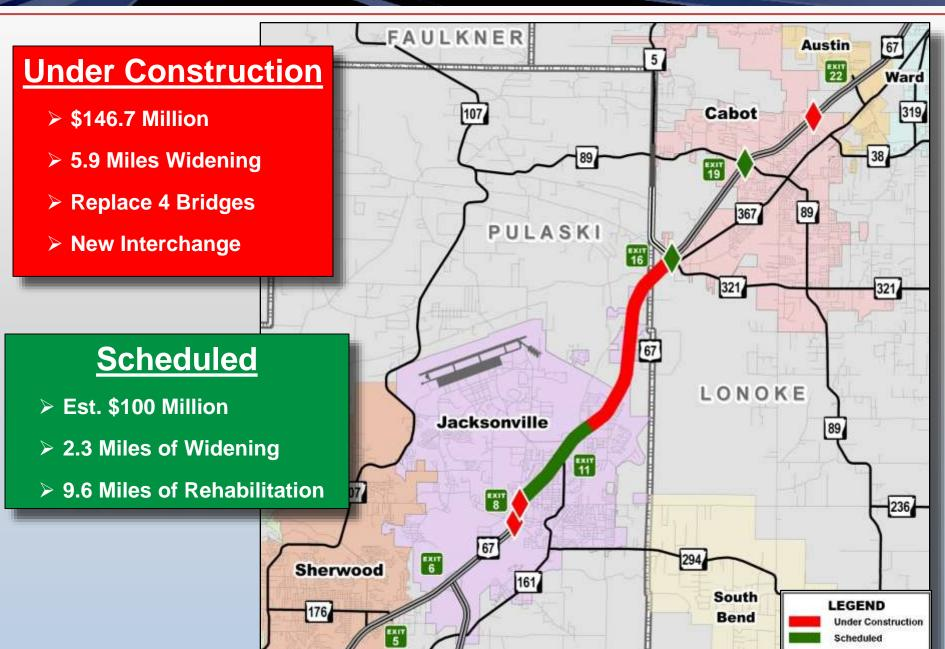




Updates



U.S. Highway 67 / 167



Interstate 440



Interstate 40 / State Highway 391

Under Construction

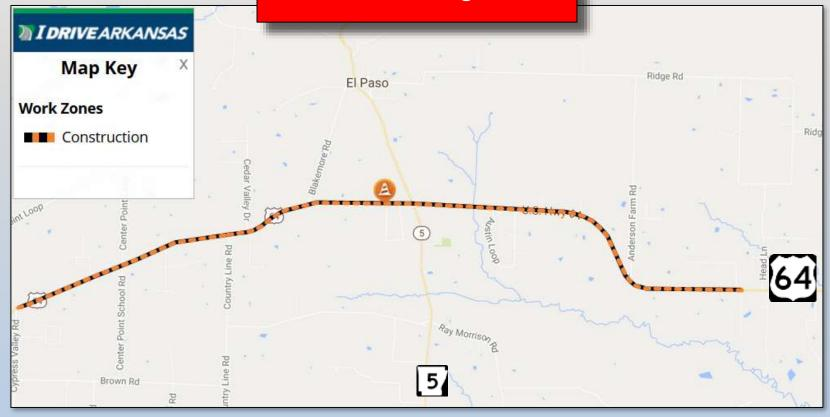
- > \$8.1 Million
- Interchange Rehabilitation



U.S. Highway 64

Under Construction

- > \$146.7 Million
- > 5.9 Miles Widening
- > Replace 4 Bridges
- New Interchange



Status of Federal Funding





Federal Highway Funding Issues

Appropriations Bill Signed March 22nd

Current Impacts

Potential Future Impacts





Federal Highway Funding Issues

12 Projects\$26.5 Million



Projects Withdrawn From the February Letting

Status of State Funding





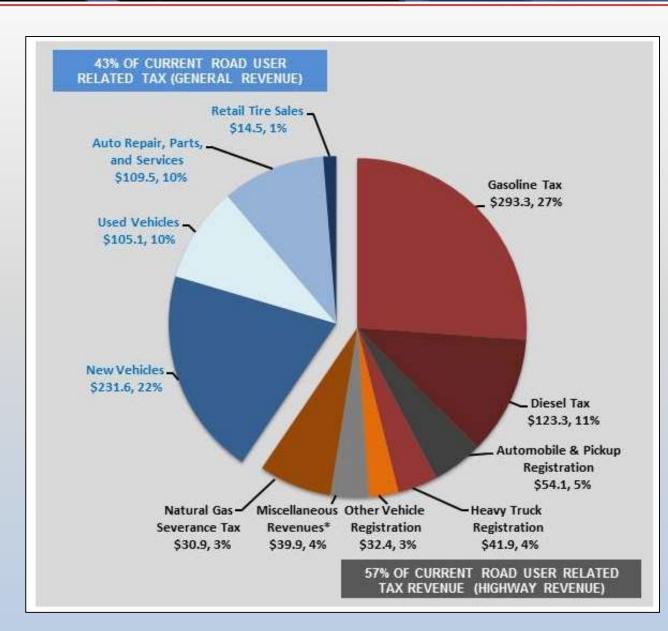
Road User Related Tax Revenue (SFY 2016)

Total Road User Revenue \$1,076.5 Million

Distribution:

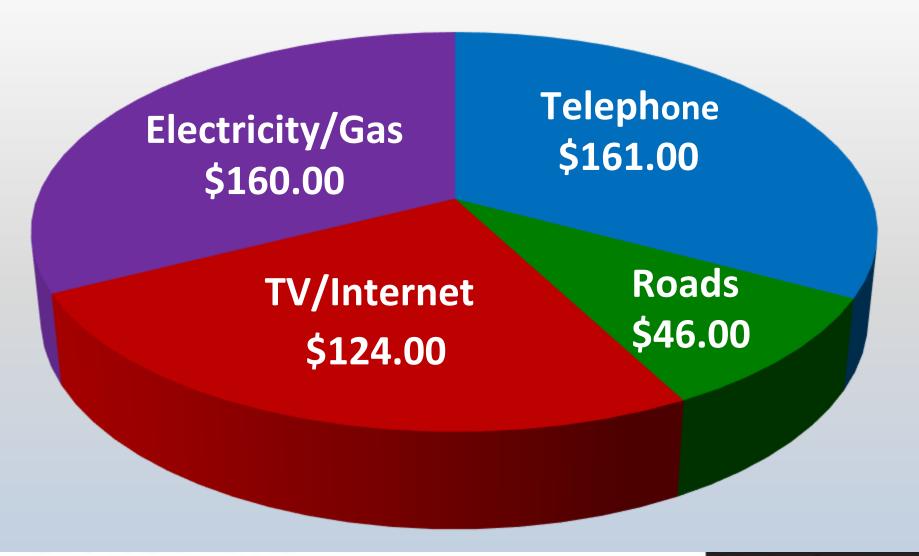
General Revenue \$460.7 Million (43%)

Highway Revenue \$615.9 Million (57%)





Average Monthly Household Expenditures






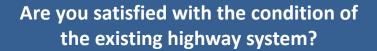
Citizens Opinion Survey

SL	JR	VEY NARKANSAS	MAL OR EMAL RESPONSES AAOOT Public Information P.O. Box 2261 Little Rock, AR 72293 Info@ardot ar gov	TO.
Are you sa	tisfied with t	he condition of the ex	xisting state highway system?	
OYes	ONo	90		
What high	ways in you ents do they	r area need improvem	ents, and what type of	
Transporta	ition Departr	way conditions, the A nent will need additio that would generate a	rkansas State Highway and nal funds. Would you support additional revenue?	a
OYes	ONe			_
Which of the additional	he following funds (chec	sources do you reco k all that apply):	mmend be utilized in obtaining	13
O Increase O Increase O Add sale O Transfer	in diesel tax in sales tax (in registration s tax on wholl existing sales	lesale price of motor fue	els vehicles and related parts and	
	be willing to eneral electi		t a highway revenue proposal	on
OYes	ONo			
THE RESERVE OF THE PERSON NAMED IN COLUMN TWO IS NOT THE PERSON NAMED IN COLUMN TWO IS NAMED IN COLUMN TW	CONTRACTOR OF THE PARTY OF THE	at this survey		
O Presenta O Social M O Other:		OTV/Radio/Print OFamily or Friend	OWebsite/Search Engine	
Optional:			Online Form Available	ioro:
Name:				

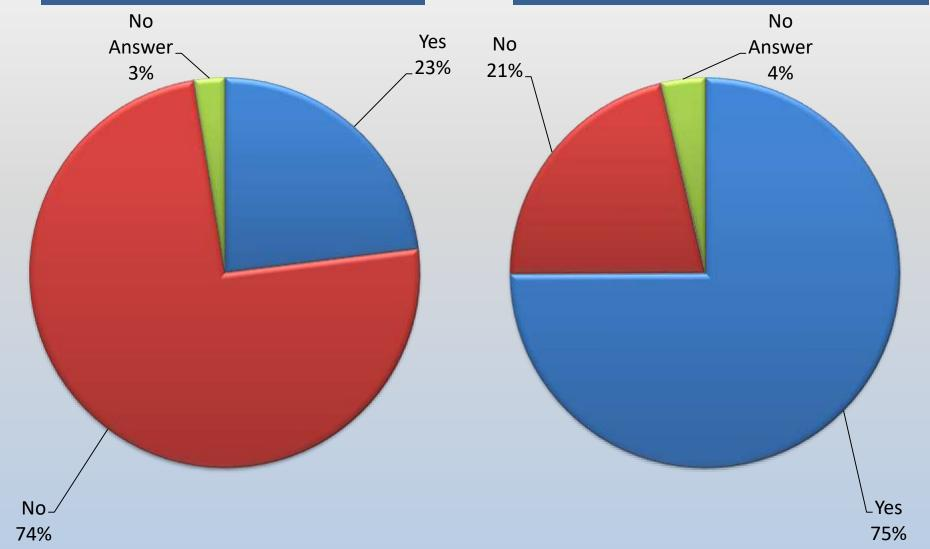
City, State, Zip:____



Survey Results



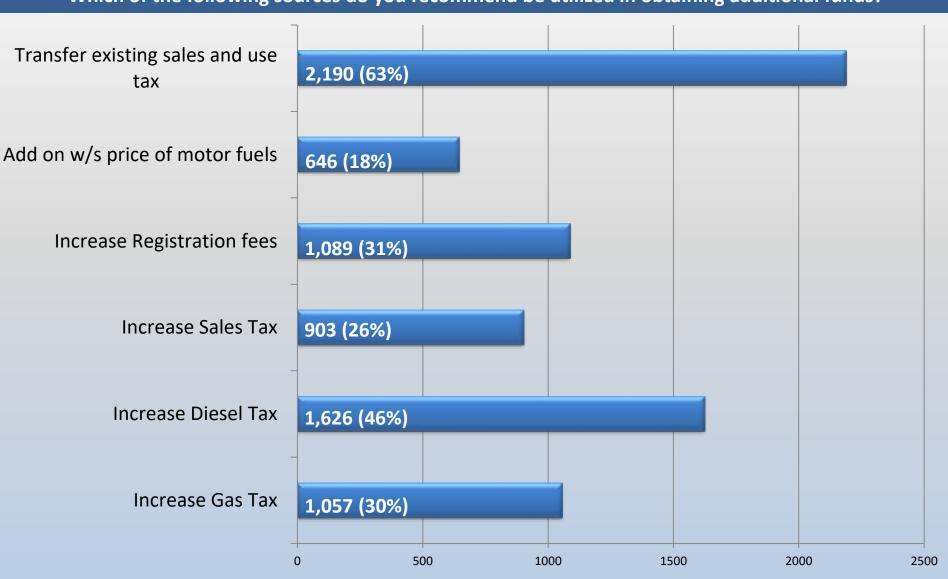
Would you support a new highway program that would generate additional revenue?





Survey Results

Which of the following sources do you recommend be utilized in obtaining additional funds?





Arkansas Department of Transportation

- ARDOT.gov
- ConnectingArkansasProgram.com
- Vimeo.com/myARDOT
- IDriveArkansas.com
- Twitter.com @myARDOT











